XML with Java, Java Servlet, and JSP

**Lecture 13: Conclusion** 

7 January 2008

David J. Malan malan@post.harvard.edu



## **Last Time**

### Ajax at HBS

JDOM http://www.jdom.org/

JXPath
http://jakarta.apache.org/commons/jxpath/

- XMLHttpRequest
- Yahoo! UI Library http://developer.yahoo.com/yui/

## **JDOM**

#### **Versus DOM**

Document doc = new Document();
 Element e = new Element("root");
 e.setText("This is the root");
 doc.addContent(e);

DOM
 DocumentBuilderFactory factory =
 DocumentBuilderFactory.newInstance();
 DocumentBuilder builder = factory.newDocumentBuilder();
 Document doc = builder.newDocument();
 Element root = doc.createElement("root");
 Text text = doc.createText("This is the root");
 root.appendChild(text);
 doc.appendChild(root);

Excerpted from http://www.servlets.com/speaking/jdom-javaone.pdf.

## **JXPath**

#### Versus Plain Ol' Java

JXPath Address address = (Address) JXPathContext.newContext(vendor). getValue("locations[address/zipCode='90210']/address"); Plain Ol' Java Address address = null: Collection locations = vendor.getLocations(); Iterator it = locations.iterator(); while (it.hasNext()){ Location location = (Location)it.next(); String zipCode = location.getAddress().getZipCode(); if (zipCode.equals("90210")){ address = location.getAddress(); break:

Excerpted from http://jakarta.apache.org/commons/jxpath/.

## XMLHttpRequest

- The XMLHttpRequest Object is a Working Draft since 10/07.
  - "The XMLHttpRequest Object specification defines an API that provides scripted client functionality for transferring data between a client and a server."

## XMLHttpRequest

#### **Methods**

- abort
- getAllResponseHeaders
- getResponseHeader
- open
- send
- setRequestHeader

## XMLHttpRequest

## **Properties**

- onreadystatechange
- readyState
- responseText
- responseXML
- status
- statusText

#### **This Time**

- XForms 1.0 (Third Edition)
- XLink 1.0
- XPointer 1.0
- XInclude 1.0 (Second Edition)
- XML Base
- XML Encryption
- XML Key Management 2.0
- XML Signature
- Data Modeling
- Computer Science E-259

- XForms 1.0 (Third Edition) is a Recommendation since 10/07.
  - "XForms is an XML application that represents the next generation of forms for the Web. By splitting traditional XHTML forms into three parts—XForms model, instance data, and user interface—it separates presentation from content, allows reuse, gives strong typing—reducing the number of round-trips to the server, as well as offering device independence and a reduced need for scripting."
  - "XForms is not a free-standing document type, but is intended to be integrated into other markup languages, such as XHTML or SVG."

#### What

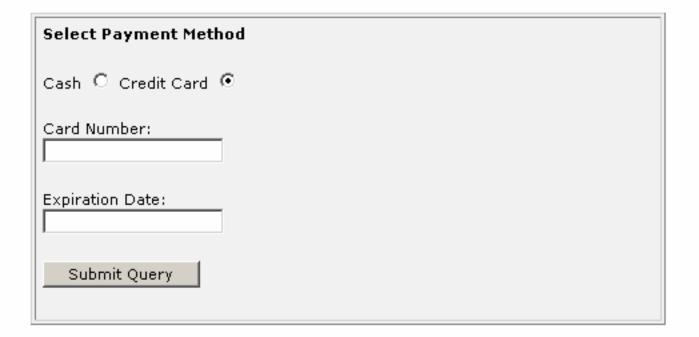
- Successor of HTML forms
- Separate data from presentation
- Use XML to define forms
- Use XML to transport data
- Device-independent

### **XHTML Example**

```
<?xml version="1.0" encoding="UTF-8"?>
<!DOCTYPE html PUBLIC
    "-//W3C//DTD XHTML 1.0 Transitional//EN"
    "http://www.w3.org/TR/xhtml1/DTD/xhtml1-transitional.dtd">
<html xmlns="http://www.w3.org/1999/xhtml" xml:lang="en" lang="en">
 <head>
   <title/>
 </head>
 <body>
   <form action="payment.asp" method="post">
     <b>Select Payment Method</b>
     >
       Cash <input type="radio" name="as" value="cash" />
       Credit Card <input type="radio" name="as" value="credit" checked />
     <ard Number:<br /><input type="text" id="cc" />
     Expiration Date:<br /><input type="text" name="exp" />
     <input type="submit" />
   </form>
 </body>
</html>
```

Adapted from http://www.w3schools.com/xforms/xforms\_xhtml.asp.

## **XHTML Example**



#### **XForms Example**

```
<?xml version="1.0" encoding="UTF-8"?>
<!DOCTYPE html PUBLIC
    "-//W3C//DTD XHTML 1.0 Transitional//EN"
    "http://www.w3.org/TR/xhtml1/DTD/xhtml1-transitional.dtd">
<html xmlns="http://www.w3.org/1999/xhtml" xml:lang="en" lang="en" xmlns:xform="http://www.w3.org/2001/08/xforms">
<head>
    <xform:xform id="payment">
        <xform:submitInfo action="submit.asp" method="post"/>
        </xform:xform>
        <xform:instance>.....</xform:instance>
        <xform:model>......</xform:bindings>
        </head>
```

### **XForms Example**

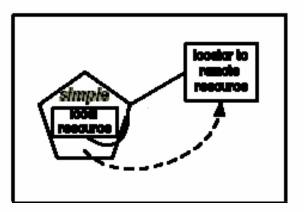
```
<body>
   <xform:selectOne xform="payment" ref="as" >
     <xform:caption>Select Payment Method</xform:caption>
      <xform:choices>
       <xform:item value="cash"><xform:caption>Cash</xform:caption></xform:item>
       <xform:item value="credit"><xform:caption>Credit</xform:caption></xform:item>
      </xform:choices>
   </xform:selectOne>
   <xform:input xform="payment" ref="cc">
     <xform:caption>Credit Card Number</xform:caption>
   </xform:input>
   <xform:input xform="payment" ref="exp">
     <xform:caption>Expiration Date</xform:caption>
   </xform:input>
   <xform:submit xform="payment"><xform:caption>Submit</xform:caption></xform:submit>
 </body>
</html>
```

## **Processing**

- XML Linking Language (XLink) Version 1.0 is a recommendation since 6/01
  - "This specification defines the XML Linking Language (XLink), which allows elements to be inserted into XML documents in order to create and describe links between resources. It uses XML syntax to create structures that can describe links similar to the simple unidirectional hyperlinks of today's HTML, as well as more sophisticated links."
- Influenced by
  - HTML
  - HyTime (ISO/IEC 10744-1992)
  - Text Encoding Initiative (TEI) Guidelines

#### **Goals**

- Assert linking relationships among more than two resources
- Associate metadata with a link
- Express links that reside in a location separate from the linked resources

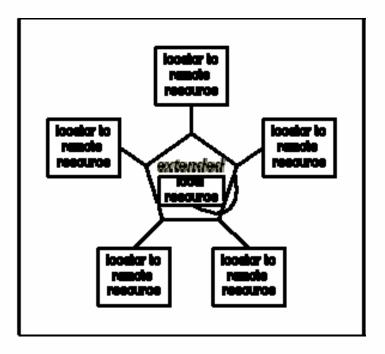


### **Attributes of Simple Links**

- xlink:type
  - Specifies link's type.
- xlink:href
  - URL of target resource.
- xlink:title
  - Link's title.
- xlink:role
  - Target's role.
- xlink:arcrole
  - Relationship between source and target.
- xlink:actuate
  - Defines moment of actuation. Must be none, onLoad, onRequest, or other.
- xlink:show
  - Defines behavior of link upon actuation. Must be embed, new, none, other, or replace.

```
<!ELEMENT ARTIST (#PCDATA)>
 <!ATTLIST ARTIST
   xmlns:xlink
                                   "http://www.w3.org/1999/xlink"
                  CDATA
                        #FIXED
   xlink:type
                                   "simple"
                 CDATA
                        #FIXED
   xlink:href
                 CDATA
                        #REQUIRED
   xlink:role CDATA
                        #IMPLIED
   xlink:title
                 CDATA #IMPLIED
   xlink:actuate CDATA
                        #IMPLIED
   xlink:arcrole CDATA #IMPLIED>
] >
```

#### **Extended Links**



#### **Extended Links**

```
<?xml version="1.0" standalone="yes"?>
<!-- from http://wps.aw.com/aw webwizard/0,6065,184738-,00.html -->
<!DOCTYPE courses [
  <!ELEMENT courses (locator*, resource*, arc*, title?)>
  <!ATTLIST courses
   xmlns:xlink CDATA #FIXED "http://www.w3.org/1999/xlink"
   xlink:type CDATA #FIXED "extended">
  <!ELEMENT locator EMPTY>
  <!ATTLIST locator
   xlink:href CDATA #REQUIRED
   xlink:title CDATA #IMPLIED>
1>
<courses xmlns:xlink="http://www.w3.org/1999/xlink"</pre>
         xlink:type="extended">
  <locator xlink:type="locator"</pre>
           xlink:href="courses/xml101.xml"
           xlink:title="XML 101"/>
 <locator xlink:type="locator"</pre>
           xlink:href="courses/advxml.xml"
           xlink:title="Advanced XML"/>
 <locator xlink:type="locator"</pre>
           xlink:href="courses/bw.xml"
          xlink:title="Basket Weaving"/>
</courses>
```

## **XPointer**

- XPointer is specified by three recommentations as of 3/03
  - "This specification defines the XML Pointer Language (XPointer) Framework, an extensible system for XML addressing that underlies additional XPointer scheme specifications. The framework is intended to be used as a basis for fragment identifiers for any resource whose Internet media type is one of text/xml, application/xml, text/xml-external-parsedentity, Or application/xml-external-parsedentity. Other XML-based media types are also encouraged to use this framework in defining their own fragment identifier languages."

## **XPointer**

#### Why, what, and how?

- An extension of XPath which is used by XLink to locate remote link resources
- Relative addressing: allows links to places with no anchors
- Flexible and robust: XPointer/XPath expressions often survive changes in the target document
- Can point to substrings in character data and to whole tree fragments

Excerpted from http://www.w3.org/TR/xquery/.

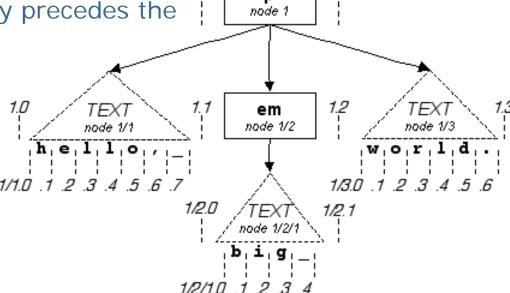
## **XPointer**

#### **Points**

- point(1.0) is just inside the beginning of the p element
- point (1.2) is between the end of the em element and the following text node (which contains "world.")

point (.0) immediately precedes the root node

point (1/2/1.1) immediately following the "b" in the middle text node



ROOT

Image and examples excerpted from http://www.w3c.org/TR/xptr-xpointer/.

# XInclude 1.0 (Second Edition)

- XML Inclusions (XInclude) Version 1.0 (Second Edition) is a recommendation since 11/06
  - "Many programming languages provide an inclusion mechanism to facilitate modularity. Markup languages also often have need of such a mechanism. This specification introduces a generic mechanism for merging XML documents (as represented by their information sets) for use by applications that need such a facility."

# XInclude 1.0 (Second Edition)

## **Example**

## **XML Base**

- XML Base is a recommendation since 6/01
  - "This document proposes a facility, similar to that of HTML BASE, for defining base URIs for parts of XML documents."

## XML Base

#### With XLink 1.0 and XInclude 1.0

XLink 1.0

XInclude 1.0

# XML Encryption

- XML Encryption (Syntax and Processing) is a Recommendation since 12/02.
  - "This document specifies a process for encrypting data and representing the result in XML. The data may be arbitrary data (including an XML document), an XML element, or XML element content. The result of encrypting data is an XML Encryption element which contains or references the cipher data."

# XML Encryption

### Example

```
<PaymentInfo xmlns='http://example.org/paymentv2'>
  <Name>John Smith<Name/>
  <CreditCard Limit='5,000' Currency='USD'>
    <Number>4019 2445 0277 5567</Number>
    <Issuer>Bank of the Internet</Issuer>
    <Expiration>04/02</Expiration>
  </CreditCard>
</PaymentInfo>
<PaymentInfo xmlns='http://example.org/paymentv2'>
  <Name>John Smith<Name/>
 <CreditCard Limit='5,000' Currency='USD'>
    <Number>
      <EncryptedData xmlns='http://www.w3.org/2001/04/xmlenc#'</pre>
              Type='http://www.w3.org/2001/04/xmlenc#Content'>
        <CipherData><CipherValue>A23B45C56</CipherValue></CipherData>
      </EncryptedData>
    </Number>
    <Issuer>Bank of the Internet</Issuer>
    <Expiration>04/02</Expiration>
  </CreditCard>
</PaymentInfo>
                    Excerpted from http://www-106.ibm.com/developerworks/xml/library/s-xmlsec.html/.
```

# XML Key Management 2.0

- XML Key Management 2.0 is a Recommendation in two parts since 6/05
  - "This document specifies protocols for distributing and registering public keys, suitable for use in conjunction with the W3C Recommendations for XML Signature and XML Encryption."

# XML Key Management 2.0

### Request

```
<?xml version="1.0" encoding="utf-8"?>
<CompoundRequest Id="I264f5da49b1ff367d4e7aef1f7a1df1a"</pre>
     Service="http://test.xmltrustcenter.org/XKMS"
     xmlns="http://www.w3.org/2002/03/xkms#">
 <LocateRequest Id="I8c26be5f1b4dd228b43fb6eaee285faa"</pre>
       Service="http://test.xmltrustcenter.org/XKMS">
   <RespondWith>KeyValue</RespondWith>
   <QueryKeyBinding>
     <KeyInfo xmlns="http://www.w3.org/2000/09/xmldsig#">
         <X509Certificate>MIICEDCCAX2gAwIBAgIQimXeUAxYJbJMady9vV1bLjAJBgUrDg
              MCHQUAMBIxEDAOBqNVBAMTB1R1
{\tt YXJkdmFyayBPPUFsaWN11ENvcnAgQz1VUzCBnzANBgkqhkiG9w0BAQEFAA0BjQAwgYkCgYEA0nIs}
mR+aVW2eg15MIfOKy4HuMKkk9AZ/IQuDLVPlhzOfgngjVQCjr8uvmnqtNu8HBupui8LgGthO6U9D
0CNT5mbmhIAErrADUMIAFsi7LzBarUvNWTgYNEJmcHsAUZdrdcDrkNng7SzbuJx+GDNiHKVDOggP
{\tt BLc1XagW20RMvokCaweAAanWMFQwDQYDVR0KBAYwBAMCBkAwQwYDVR0BBDwwOoAQAaVOkaVLLKoF}
AAOBgQABU91ka7I1kXCfv4Zh2Ohwgg2yObtY3+6C/BTFGrOEBJDy+DoxJ/NuBF18w3rrrR18xE6j
NKYLCQb8zUGk4QOG5Y+HT/QTTFvWkiOLXcpTuhnOhXatr42FoYpDkjx2QWK+J5Q21/Rqjqc/0ZV8
U/kD8UuRkXp4AZh7QsiX8AcO0w==</X509Certificate>
       </X509Data>
     </KeyInfo>
     <KeyUsage>Signature</KeyUsage>
   </QueryKeyBinding>
 </LocateRequest>
 <LocateRequest Id="If8e63d729384ad35498e7b65b3dc785e"</pre>
       Service="http://test.xmltrustcenter.org/XKMS">
   <RespondWith>KeyName</RespondWith>
   <RespondWith>KeyValue</RespondWith>
   <RespondWith>X509Cert</RespondWith>
   <RespondWith>X509Chain</RespondWith>
   <RespondWith>PGPWeb</RespondWith>
   <RespondWith>PGP</RespondWith>
   <QueryKeyBinding>
     <KeyUsage>Encryption</KeyUsage>
     <UseKeyWith Application="urn:ietf:rfc:2440"</pre>
           Identifier="bob@bobcorp.test" />
     <UseKeyWith Application="urn:ietf:rfc:2633"</pre>
           Identifier="bob@bobcorp.test" />
   </QueryKeyBinding>
 </LocateRequest>
</CompoundRequest>
```

Excerpted from http://www.w3.org/TR/xkms2/.

# XML Signature

- XML Signature is a Recommendation since 2/02.
  - "This document specifies XML digital signature processing rules and syntax. XML Signatures provide integrity, message authentication, and/or signer authentication services for data of any type, whether located within the XML that includes the signature or elsewhere."

# XML Signature

#### Example

```
<Signature Id="MyFirstSignature" xmlns="http://www.w3.org/2000/09/xmldsig#">
  <SignedInfo>
 <CanonicalizationMethod Algorithm="http://www.w3.org/TR/2001/REC-xml-c14n-
   20010315"/>
 <SignatureMethod Algorithm="http://www.w3.org/2000/09/xmldsig#dsa-sha1"/>
 <Reference URI="http://www.w3.org/TR/2000/REC-xhtml1-20000126/">
    <Transforms>
      <Transform Algorithm="http://www.w3.org/TR/2001/REC-xml-c14n-20010315"/>
    </Transforms>
    <DigestMethod Algorithm="http://www.w3.org/2000/09/xmldsig#sha1"/>
    <DigestValue>j6lwx3rvEPO0vKtMup4NbeVu8nk=
  </Reference>
</SignedInfo>
 <SignatureValue>MC0CFFrVLtRlk=...</SignatureValue>
 <KeyInfo>
    <KeyValue>
      <DSAKeyValue>
        <...</p><Q>...</Q><G>...</G><Y>...</Y>
      </DSAKeyValue>
    </KeyValue>
 </KeyInfo>
</Signature>
                   Excerpted from http://www-106.ibm.com/developerworks/xml/library/s-xmlsec.html/.
```

37

# **Data Modeling**

#### **Loose Guidelines**

- The intricacies of effective data modeling is impossible to teach in a few slides, but...
- Here are a few loose guidelines when designing data models
- Avoid repeating data in your XML document
  - If there are relationships between objects in your data, express this with a reference

# **Data Modeling**

#### **Loose Guidelines**

- Don't fall into relational "hacks": use XML as it was designed to be used
  - If you come from the relational database world, you may be accustomed to representing an address with several numbered fields
    - address1, address2, address3, city, state
  - Don't do this in XML! Instead,
    - <address>

# **Data Modeling**

#### **Loose Guidelines**

- When creating a new field for an element, always ask yourself whether it should be a child element or an attribute
  - If the field is tightly bound with the parent element and is just a simple string (e.g., an id or name), consider making it an attribute
  - If the field has any structure or complexity (or you can foresee extending it to have such), make it a child element
  - Think of a Java class: is the member a String, or a reference to another class object?

## **CSCI E-75: Building Dynamic Websites**

http://www.computerscience75.org/

"Today's websites are increasingly dynamic. Pages are no longer static HTML files but instead generated by scripts and database calls. User interfaces are more seamless, with technologies like Ajax replacing traditional page reloads. This course teaches students how to build dynamic websites with Ajax and with Linux, Apache, MySQL, and PHP (LAMP), one of today's most popular frameworks. Students learn how to set up domain names with DNS, how to structure pages with XHTML and CSS, how to program in JavaScript and PHP, how to configure Apache and MySQL, how to design and query databases with SQL, and how to use Ajax with both XML and JSON. The course discusses issues of security, scalability, and cross-browser support."

"XML is beautiful, but as with beautiful people, it is neither easy to get along with nor quick."

"XML's strength is its wide adoption and excellent tools.

XML itself is not that exciting."

#### Goals of the Course

- Cut through the hype and get to the value
- Focus on
  - practicality: what you need to know to do real work
  - applications: what are the tools and technologies necessary to put XML to use
  - possibilities: what are some of the most common ways
     XML is being used in applications
- Emphasize understanding from the bottom up

#### **Rewards of the Course**

- A solid understanding of XML, the syntax, data structures, and algorithms that surround it
- Xperience
  - DTD, SVG, XForms, XInclude, XLink, XML Base, XML Encryption, XML Key Management, XML Namespaces, XML Schema, XML Signature, XPath, XPointer, XQuery, XSL-FO, and XSLT
  - SAX and DOM
  - JAXP and TrAX
  - JavaServer Pages and Java Servlet
  - HTTP, SOAP, web services, WSDL
  - FOP, Stylus Studio, Tomcat, Xalan, Xerces, XMLSpy...

XML with Java, Java Servlet, and JSP

**Lecture 13: Conclusion** 

7 January 2008

David J. Malan malan@post.harvard.edu

